

Van Lanschot Kempen at a glance



We are an independent, specialist wealth manager with the aim to preserve and create wealth for our clients and for society in a sustainable way

We focus on private clients, wholesale and institutional clients, and investment banking clients

Our core activities are private banking, investment management and investment banking

Solid performance on all key financials

Net result

CET 1 ratio

Efficiency ratio

Client assets

AuM

Loan book (excluding provisions) 2022 2021

€84.3m €143.8m

20.6% 23.7%

73.1% 68.9%

€124.2bn €131.2bn

€107.8bn €115.6bn

€9.4bn €8.9bn



Our sustainability approach



Throughout our history, we have evolved and adapted to the changing world around us. We recognise that sustainability is an urgent need: we therefore see both a responsibility and an opportunity to achieve positive impact and returns over the long term for our clients and for society. To keep up the pace, we proactively engage with our clients and the companies in which we invest on their behalf. We aim to hold ourselves to the same standards that we ask from the companies in which we invest. We are sustainable entrepreneurs.

Our sustainability beliefs

Our clients

We believe that the wealth we build or preserve for our clients today will only retain its real value in a sustainable future world

Our people

We believe that talented, vital and impactful people want to work for inclusive companies whose purpose, culture and values they share

Our shareholders

We believe that as an integrated wealth manager we can benefit from these opportunities and create attractive long-term financial and sustainable value for our capital providers

Our society

We believe that the generation of wealth in a way that nurtures a livable environment is critical to the process of creating and maintaining stable, successful societies



How we create value for our stakeholders

IMPACT

€0 -

€0.1 bn

€0.1 -

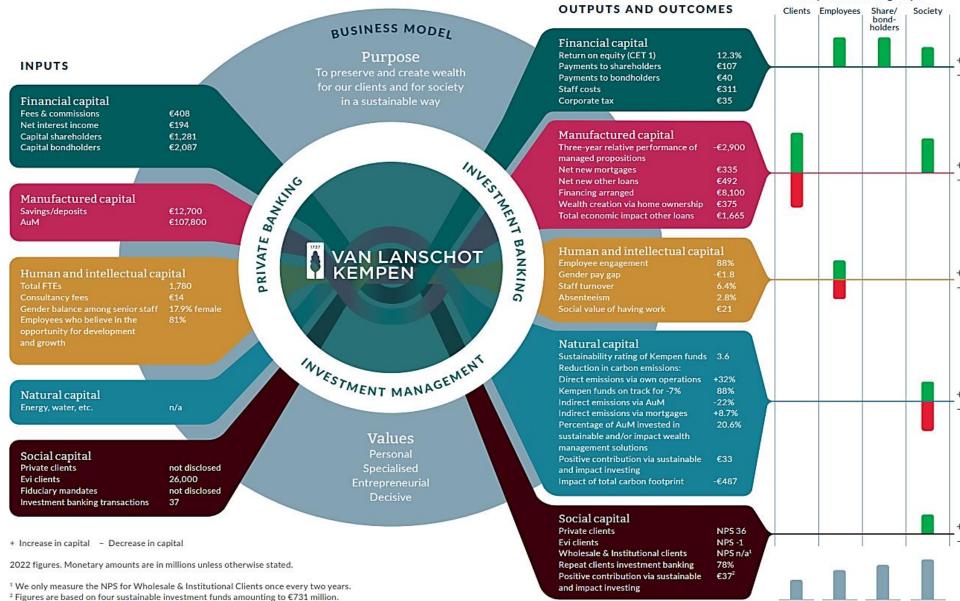
€1 bn

€1 -

€5 bn

> €5 bn

Key stakeholder groups





Ethics and integrity

Constantly maintaining our standards of integrity and ethical behaviour

The financial sector is built on trust. A healthy culture and ethical behaviour are needed to sustain this trust with all our stakeholders.

In order to monitor this, we defined KPIs:

- Percentage of employees who believe our company culture holds everyone to the same standards of ethical behaviour and promotes transparent communication (benchmark: 79%). Score 2022: 85%
- Percentage of employees who believe they have a responsibility to behave ethically (benchmark: 86%). Score 2022: 90%

Code of conduct

We fulfil a service-providing role in society. We can only perform this task properly if each party with whom we are dealing can put its trust in us. The actions of our employees form the basis for the trust that is placed in them.

Conflicts of interest

Managing conflicts of interest is an essential part of ensuring and enhancing Van Lanschot Kempen's integrity and reputation.

Dutch Banking Code

This sets out principles for sound and controlled business operations, corporate governance, risk management policies, audit and remuneration policies.



We are committed to becoming a net-zero wealth manager by 2050



In 2022 we set more ambitious targets across our business:

- Reduce direct carbon emissions via our own organisation by 7% per FTE per year, against 2019 baseline;
- 80% of funds and discretionary management solutions to comply with 7% average annual emission intensity reduction, against 2019 baseline;
- Grow coverage of the assessment of the carbon footprint of our assets under management (AuM) to 55-60% of carbon dioxide equivalent (CO2e) emissions by end 2022;
- Reduce indirect carbon emissions via our mortgage portfolio per euro invested compared with previous year

The scores are included in the table on slide 15

We develop innovative, sustainable products



Global Impact Pool

This five-year-old investment solution is a multi-asset impact fund that aims to achieve market-based financial returns and a measurable, positive impact on society and the environment.



SDG Farmland Fund

This investment solution enables investors to focus on global investments in sustainable agricultural land and make regenerative farming an important priority. The latest joint venture with Clean Energy Finance Corporation (CEFC) involves farmland in Australia dedicated to long-term, sustainable agriculture



Groenhypotheek

Our Groenhypotheek (green mortgage) solution offers lower interest rates to clients financing measures to make their homes more energy efficient. In 2023, we will enhance this proposition for clients buying or refinancing homes: the higher the energy efficiency, the lower the interest rate for the client

We are committed to positive change

Contributing towards the transition to a sustainable economy

















Diversity in all its forms

Fostering an increasingly diverse organisation

Our commitment to inclusion and diversity goes hand in hand with our ambition to positively contribute to a more sustainable and inclusive world

- In 2022, we launched our updated inclusion and diversity policy, with five well-defined pillars to enable us to work towards and achieve our ambitions
- In 2022, we signed Workplace Pride's Declaration of Amsterdam as an active collaboration to help our employees achieve their full potential
- Our gender pay gap has narrowed from 4% in 2021 to 2.7% in 2022, and we are committed to reaching the target of a <2% pay gap

Pillar 1	Pillar 2	Pillar 3	Pillar 4	Pillar 5
Our leadership walks the talk	We attract, hire and retain diverse talent	We offer flexible and inclusive labour and working conditions	We strive for a level playing field	We aim to structurally improve our inclusive employership

See more at: vanlanschotkempen.com/en/about-us/inclusion-and-diversity

A place people love to work

Investing in the well-being, health and connectivity of our staff



- Despite the tight labour market, we were able to attract new talent while our retention rate remained strong
- We improved our Net Promoter Score (eNPS) to 18, up from 13 in
 2021, reflecting the connection employees feel with the organisation
- Our average absenteeism of 2.8% is below industry average and our employee engagement score (EES) of 88% is above target
- High annual employee engagement survey response rate of 81%,
 showing motivated and engaged staff

Active ownership

Through our engagements, we seek to encourage positive change at companies

To ensure active engagement, and encourage sustainable and responsible practices, we follow the engagement milestone methodology:

Raise concern

1

2

3

4

Van Lanschot Kempen identifies the issue, formulates the desired outcome and brings it to the attention of the relevant board members or the company's management team

Company acknowledgement

The company acknowledges the importance of the issue raised to the company or its stakeholders and commits to resolving the issue

Company takes action

The company has initiated action to address the concern raised and communicated progress with us/publicly

Company completes requested action (closing of the engagement)

The company can provide clear evidence that the requested action is fully implemented

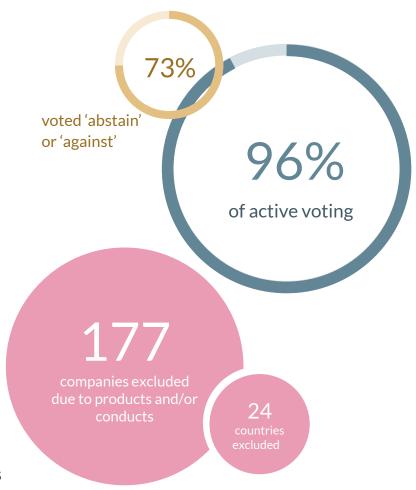
Making a difference – engagement successes

Stepping in the right direction towards a sustainable economy

• Coal giant on its way to the Paris Climate Agreement
Czech utility company CEZ has set and started to implement an
ambitious climate change mitigation strategy, recognising the
role that we and other Climate Action 100+ lead engagers have
played

Flying cleaner, paying less

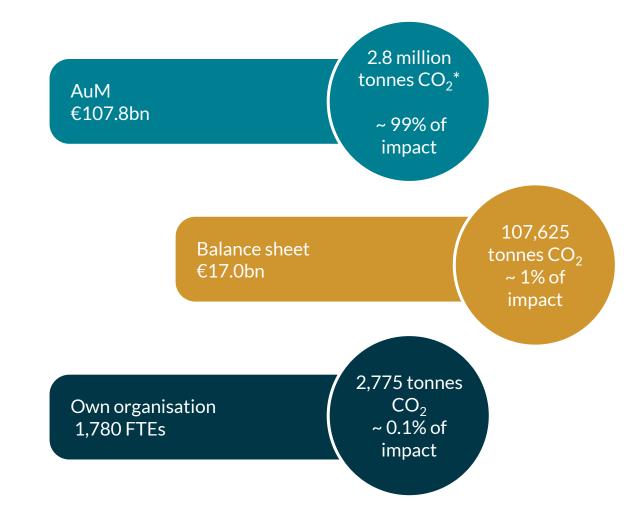
Our consistent dialogue with the Malaysian Aviation commission and Malaysia Airports resulted in the announcement of a consultation with the country's four largest airlines to gauge their views on different landing fees for cleaner and dirtier aircraft



See more at: kempen.com/nl/asset-management/esg/engagement-factsheets

Our footprint: most impact via AuM





Progress on our non-financial KPIs

	КРІ	Targets		Performance in 2022	Performance in 2021
Manufactured capital	Three-year relative performance of our managed propositions	> benchmark	•	0.2%	n/a
Human and	Employer Net Promoter Score (eNPS)	>10		18	13
intellectual	Employee engagement score (EES)	> 80%		88%	88%
	Percentage of employees who believe they have the opportunity for personal development and growth	\geq benchmark, \geq last pulse/EES (if below benchmark)		81%	n/a
	Gender balance among senior staff	> 30% female		17.9% female	15.1% female
		> 30% male	_	82.1% male	84.9% male
	Gender pay gap	< 2.0%	<u> </u>	2.7%	4%
	Staff turnover	5-10%		6.4%	5.2%
	Absenteeism	< industry average (all: 3.1%; long 2.0%)		2.8% all; 2.0% long	2.2% all; 1.3% long
Natural	Sustainability rating of all Kempen funds by Morningstar	≥ 3.5		3.6	n/a
	Decrease in carbon emissions:				
	Direct emissions via our own organisation	-7.0% per FTE per year, against 2019 baseline		1.45 tonnes CO ₂ e (-40%	1.10 tonnes CO ₂ e (-54%
	b. Alignment of our solutions with Paris Agreement:			compared with 2019)	compared with 2019)
	i. Kempen funds and discretionary management solutions	80% of funds comply with 7% average annual emission		88%	n/a
		intensity reduction			
	ii. Fiduciary management (FM) solutions	> 50% of FM clients have Paris Agreement-aligned goals		59%	n/a
	c. Indirect emissions via our assets under management (AuM)	Coverage grows to 55-60% of CO ₂ e emissions by end 2022		56%	59%
	d. Indirect emissions via our mortgage portfolio	CO ₂ e/€ < last year		+8.7%	-6.1%
	Investment Strategies & Solutions sustainability ambition:				
	a. Percentage of AuM invested in sustainable and/or impact wealth management solutions	+5 percentage points per year	n/a	20.6%	n/a
	b. Percentage of AuM in internal and external funds/mandates on the approved list that meet the basic sustainability criteria	> last year	n/a	95%	n/a
	c. Kempen listed funds engage with companies representing > 50% of carbon footprint of the fund	Engaged with companies representing > 50% of carbon		54 out of 55 companies	n/a
	N. D	footprint out of total portfolio			
Social capital	Net Promoter Score (NPS):	20		20	20
	a. Private Clients	20		36	36
	b. Evi	10	_	-1	15
	c. Wholesale & Institutional Clients	20		n/a	38
	Investment Banking Clients: number of successful transactions with repeat Corporate Finance clients (five-year period)	50-60%		78%	n/a
	Number of interactions (indexed) with institutional investors by Securities	130 (2020 baseline: 100)		103	n/a
	Average Morningstar analyst rating	≥ last year		1 gold, 1 silver, 4 neutral	1 gold, 1 silver, 2 bronze, 2 neutral
	Engagements for change on social and governance issues for which at least one milestone has been reached in the past year	10-15 engagements		30	n/a
	Percentage of employees who believe they have a responsibility to behave ethically	≥ benchmark (86%), ≥ last pulse/EES (if below benchmark)		90%	90%
	Percentage of employees who believe the company culture holds everyone to the same standards of ethical behaviour and promotes transparent communication	≥ benchmark (79%), ≥ last pulse/EES (if below benchmark)		85%	n/a
	Products and services are subject to strict approval and review procedures, including relevant assessments by Compliance	Yes		Yes	n/a

High scores on external ESG ratings

Governance: 1

lower governance risk = 1 higher governance risk = 10 **ISS** QualityScore

B- rating

ISS ESG Corporate Rating



8th place in league table of 486 entrants

Transparantiebenchmark

4 and 5 stars (out of 5) for responsible investment policy and process



21st place in a league table of 78 multinationals





AA rating on resilience to ESG risks





Our governance structure



Our governance structure

Supervisory Board	 Supervises the Management Board Regularly discusses and receives updates on sustainability topics 	
Sustainability Board	 Accountable for the overall sustainability strategy 	
Management Board	• Responsible for developing, implementing and embedding our sustainability goals	
Sustainability Investment Council	Drafting and implementing sustainable investment policies	
Sustainability Council Loans and Own Organisation	 Drafting and implementing the sustainability strategy for the balance sheet and own organisation 	
Green Bond Committee	 Keeping our green bond framework in accordance with leading standards, pre- and post-issuance reporting 	
Sustainability Centre	 Group-wide competence centre with regards to sustainability Headed by Chief Sustainability Officer reporting directly to the CEO 	
Business	 Sustainability is fully embedded in the business; every segment owns sustainability commitments and KPIs 	

Van Lanschot Kempen Foundation

Initiating and promoting social projects for future generations, creating a better world



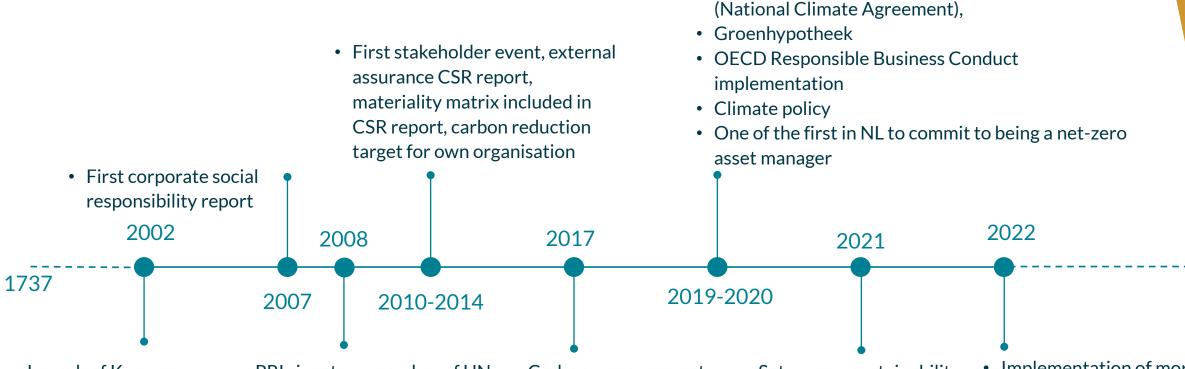
- Established by Van Lanschot Kempen in 2016, the Foundation supports charities in the Netherlands and Belgium with funding, knowledge and time, for a better world and future generations
- We maximise our positive impact on society by enabling colleagues to participate in voluntary work:
 - Structuring, expanding and professionalising donations and community activities
 - Increasing involvement of (former) colleagues in these activities
- Focused on four themes:
 - Financial education, talent development and entrepreneurship
 - Art & culture
 - Health
 - Social cohesion through sports







Our sustainability journey



- Launch of Kempen
 European Sustainable
 Small Cap fund
- PRI signatory, member of UN Global Compact, carbon measurement and reporting in own organisation
- Carbon measurement and reporting of AuM
- Climate Action 100+
- Tobacco: exclusion
- Duurzaam +

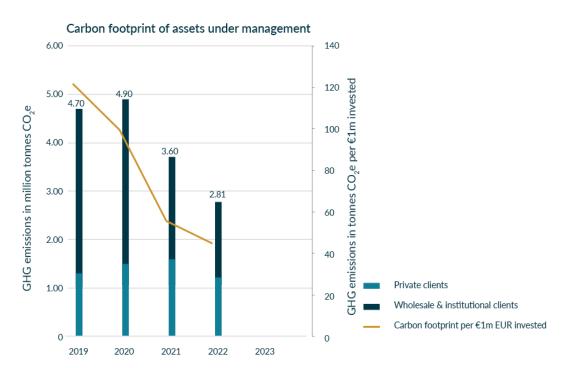
Set up new sustainability governance

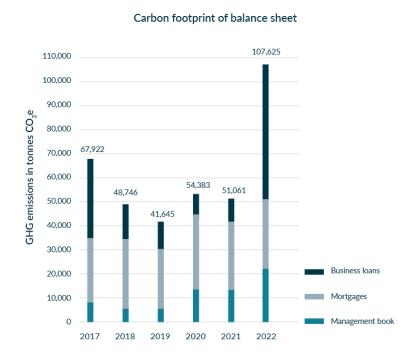
Signatory of the Dutch Klimaatakkoord

- Update of sustainability strategy and targets
- Implementation of more ambitious climate KPIs
- Update of inclusion and diversity policy



Our carbon footprint

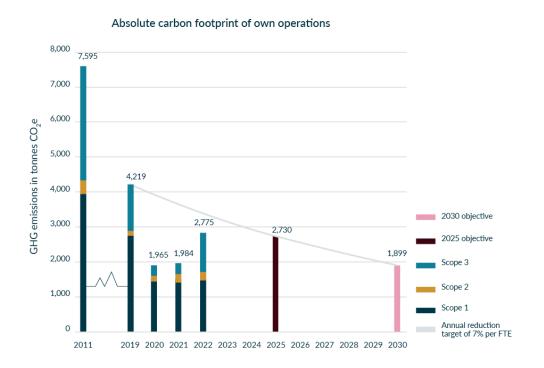


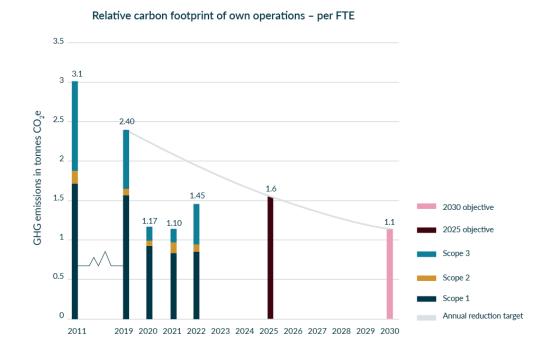


- AuM portfolio changes: increasing sustainable investments with lower carbon intensities at both Private Clients and Wholesale & Institutional Clients; 59% of our fiduciary management clients have adopted Paris Agreement-aligned benchmarks
- Total indirect emissions per euro of our mortgage portfolio increased, due to the colder weather in 2021 compared with 2020 (energy consumption data is only available one year later), while, on average, the energy-efficiency rating of the collateral for our residential mortgages improved
- See more at: media.vanlanschot.nl/media/pdfs/annual-report-2022-van-lanschot-kempen.pdf



Carbon reduction in own organisation





- Ambitious annual carbon footprint reduction target for our own organisation (-7% per FTE)
- Relatively low carbon footprint in the years 2020 and 2021 partly reflect the impact of the pandemic-related measures implemented, as carbon emissions data generally shows a slight delay
- Since our 2019 baseline, the carbon emissions of our own organisation have fallen by 40% per FTE